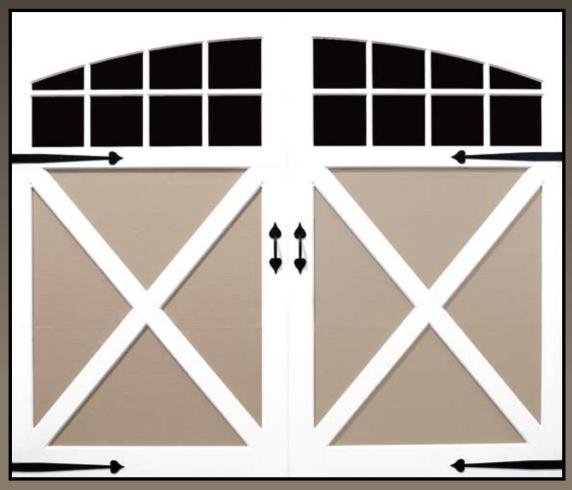

Lancas Ter series

INSULATED STEEL AND VINYL OVERLAY CARRIAGE HOUSE DOORS

SANDTONE WITH X-BRACE AND 16 LITE ARCH





ALSO AVAILABLE IN:



SRIGHT WHITE ARCTIC WHITE

All overlay design boards and window trim are available in Bright White only. The Arctic White panel color takes on a light gray appearance by comparison that serves to highlight the overlay design.

GENERAL DOORS or poration_

1 Monroe Street • PO Box 205 • Bristol, PA 19007–0205 215.788.9277 • Fax: 215.788.9450 www.general-doors.com • Email: sales@general-doors.com

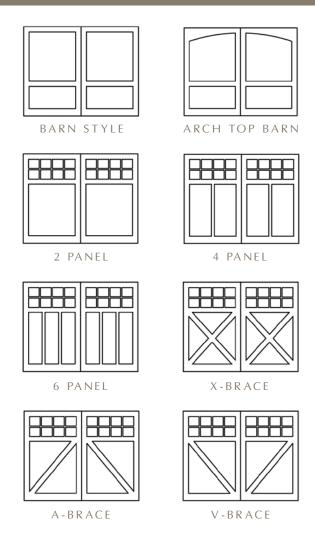
CONSTRUCTION DETAILS

Nothing says custom door like General Doors' custom decorative hardware. Inspired by antique carriage door hardware, and available in wrought iron or flat black steel, this finishing touch can transform the look of your door – and even the look of your home.



The hardware on the cover is special order "heart shaped".

AVAILABLE DOOR DESIGNS



SIZES AVAILABLE

STANDARD WIDTHS: 8', 9', 10', 16' and 18'

STANDARD HEIGHTS: 6'6, 7'0, 7'6 and 8'0

PAINTING

Though painting is not necessary, both the overlay and the steel face accept paint very well. In fact painting is recommended in harsh environments or for exact color match. However, overlay should not be painted a dark color. Heat gain from sunlight could cause distortion of the PVC.

- Four layer "sandwich-type" construction with thermal break (steel + insulation + steel + PVC overlay)
- Bright White PVC overlay with moulded edge
- 26 gauge galvanized steel skins (true G60 coating)
- Polystyrene core with R-value of 6.6
- 6'-6" & 7'-0" high doors are 3 sections
- 7'-6" & 8'-0" high doors are 4 sections

LITE OPTIONS

The lite section can have a great deal to do with the overall look of any garage door. The lite styles shown below can be matched with any door design, except for the Barn Style designs, which are solid only.

